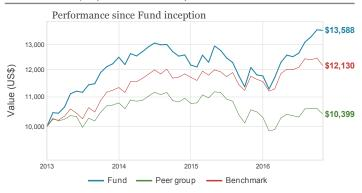


Orbis SICAV Global Balanced Fund

The Fund seeks to balance appreciation of capital, income generation and risk of loss with a diversified global portfolio of equity, fixed income and commodity-linked instruments. It aims to earn higher long-term returns than its benchmark, which is comprised of 60% MSCI World Index with net dividends reinvested and 40% JP Morgan Global Government Bond Index ("60/40 Index"), each in US dollars.

Growth of US\$10,000 investment, dividends reinvested



Returns (%)

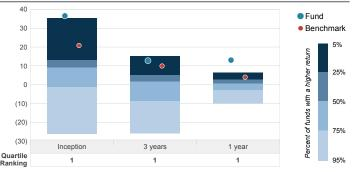
	Fund	Peer group	Benchmark
Annualised		Vet	Gross
Since Fund inception	8.3	1.0	5.2
3 years	3.9	(0.9)	2.8
1 year	12.5	(1.5)	3.2
Not annualised			
Calendar year to date	15.6	0.9	5.0
3 months	3.8	(1.8)	(2.3)
1 month	(0.2)		(2.5)

	Year	%
Best performing calendar year since inception	2013	24.8
Worst performing calendar year since inception	2015	(3.4)

Risk Measures, since Fund inception

	Fund	Peer group	Benchmark
Largest drawdown (%)	14	12	7
Months to recovery	25	>18¹	22
% recovered	100	40	100
Annualised monthly volatility (%)	9.1	6.9	7.1
Beta vs World Index	0.7	0.6	0.6
Tracking error vs benchmark (%)	4.8	2.3	0.0

Ranking within peer group, cumulative return (%)



Past performance is not a reliable indicator of future results. Orbis Fund share prices fluctuate and are not guaranteed. Returns may decrease or increase as a result of currency fluctuations. When making an investment in the Funds, an investor's capital is at risk.

US\$13.51 Price **Pricing currency US** dollars **Domicile** Luxembourg SICAV Type Share class Investor Share Class Fund size US\$2.6 billion **Fund inception** 1 January 2013 Strategy size US\$2.6 billion Strategy inception 1 January 2013

Benchmark	60/40 Index						
Peer group	Average Global Balanced Fund Index						
Minimum investment US\$50,000							
Dealing	Weekly (Thursdays)						
Entry/exit fees	None						
UCITS IV compliant Ye							
ISIN	LU0891391392						

See Notices for important information about this Fact Sheet

Asset Allocation (%)

	North America	Europe	Asia ex- Japan	Japan	Other	Total
Fund						
Gross Equity	32	26	15	8	3	84
Net Equity	21	19	15	6	3	64
Fixed Income	11	2	0	0	0	13
Commodity-Linked	d					2
Net Current Assets	S					1
Total	44	28	15	8	3	100
Benchmark						
Equity	38	14	1	6	2	60
Fixed Income	16	14	0	9	0	40
Total	54	28	1	14	2	100

Currency Allocation (%)

	Fund	Benchmark
US dollar	42	51
Euro	17	18
Japanese yen	13	14
British pound	8	7
Norwegian krone	4	0
Danish krone	4	1
Other	13	9
Total	100	100

Top 10 Holdings (%)

	Sector	%
QUALCOMM	Information Technology	3.2
NetEase	Information Technology	2.8
Royal Dutch Shell	Energy	2.8
AbbVie	Health Care	2.7
SPDR Gold Trust	Commodity-Linked	2.4
Samsung Electronics	Information Technology	2.1
Carnival plc	Consumer Discretionary	2.0
BP	Energy	2.0
Apache	Energy	1.8
Motorola Solutions	Information Technology	1.8
Total		23.6

Portfolio Concentration & Characteristics

% of NAV in top 25 holdings	46
Total number of holdings	107
12 month portfolio turnover (%)	39
12 month name turnover (%)	36

Fees & Expenses (%), for last 12 months

Management fee ²	1.75
For 3 year performance in line with benchmark	1.50
For 3 year outperformance/(underperformance) vs benchmark	0.25
Fund expenses	0.11
Total Expense Ratio (TER)	1.86

- ¹ Number of months since the start of the drawdown. This drawdown is not yet recovered.
- ²1.5% per annum ± up to 1%, based on 3 year rolling outperformance/ (underperformance) vs benchmark.

Orbis Investment Management Limited (licensed to conduct investment business by the Bermuda Monetary Authority)						www.orbis.com		
Contact details for Allan Grav	1	Tel 0860 000 654 or +27 (0)21 415 2301	T.	Fax 0860 000 655 or +27 (0)21 415 2492		info@allangray.co.za	ī	www.allangrav.co.za



Orbis SICAV Global Balanced Fund

This Fact Sheet is a Minimum Disclosure Document and a monthly General Investor Report as required by the South African Financial Services Board.

Manager	Orbis Investment Management (Luxembourg) S.A.
Portfolio Manager	Orbis Investment Management Limited
Inception date	1 January 2013
Number of shares (Investor Share Class)	12,285,484
Income distributions during the last 12 months	None

Please note that all references to the "Investor Share Class" in this document exclude the "Institutional Investor Share Class" referred to in the Fund's Prospectus.

Fund Objective and Benchmark

The Fund seeks to balance appreciation of capital, income generation and risk of loss with a diversified global portfolio. It aims for higher long-term returns than its designated combined equity and bond performance benchmark, which is comprised of 60% MSCI World Index with net dividends reinvested and 40% JP Morgan Global Government Bond Index, each expressed in US\$ (the "60/40 Index").

How We Aim to Achieve the Fund's Objective/Adherence to Objective

The Fund is actively managed and invests in equities, fixed income instruments and commodity-linked instruments. Fund weightings among the different asset classes are determined based on their income, appreciation and risk of loss potential, with appropriate diversification. The Portfolio Manager may cause the Fund to be under or over the targets described in the remainder of this section when it considers this to be in the Fund's best interest.

Equities. The Portfolio Manager targets the Fund to hold 40-90% of its net asset value in a pool of global equities. The Fund invests in shares considered to offer fundamental value and dividend paying potential that is superior to its benchmark. The lower the price of a share as compared to its assessed intrinsic value, the more attractive Orbis considers the equity's fundamental value. The Portfolio Manager believes the main risk of investing in equities is that their prices will decline if relevant stockmarkets fall significantly. To reduce this risk, when Orbis' research suggests that stockmarkets are overvalued and vulnerable, the Portfolio Manager will reduce exposure to, or hedge, stockmarket risk. Similarly, when Orbis' research suggests that stockmarkets represent good value, the Portfolio Manager will increase exposure to stockmarket risk by decreasing the amount of any hedging. The Fund may utilise exchange-traded derivatives for investment efficiency purposes by helping the Fund to be continuously fully exposed to equities (within the Portfolio Manager's targets) at all times. Furthermore, the Fund may also buy and sell exchange-traded equity call and put options for investment efficiency purposes, but only to the extent the Fund is capable of meeting its payment or delivery obligations related to such options, for example, by holding the underlying security.

Fixed Income Instruments. The Portfolio Manager targets the Fund to hold 10-50% of its net asset value in fixed income instruments issued by corporate bodies, governments and other entities. These are selected to provide current income, liquidity and portfolio diversification for the purpose of reducing risk of loss. The Fund's fixed income selections in aggregate may differ significantly from the benchmark in duration and credit quality. In addition, the Fund may invest in money market instruments, cash and cash equivalents.

Commodity-linked Instruments. The Portfolio Manager targets the Fund to hold 0-10% of its net asset value in commodity-linked instruments, which may provide the Fund with indirect exposure to commodities. The Fund will gain exposure to commodities if the Portfolio Manager's investment research process identifies a commodity or class of commodities as being more attractive than overall equity and fixed income opportunities, taking into account any risk reduction benefits of diversification.

Exchange rate fluctuations significantly influence global investment returns. For this reason, part of Orbis' research effort is devoted to forecasting currency trends. Taking into account these expected trends, the Portfolio Manager actively reviews the Fund's currency exposure. Those currencies held but considered vulnerable may be sold in favour of those considered more attractive.

The Fund's holdings usually differ meaningfully from the 60/40 Index

As the Fund is less than five years old, it is too early to tell if it has met its objective. However, since inception the Fund has outperformed its benchmark net of fees, and we are confident the Fund will meet its objective over the long term. The Fund will experience periods of underperformance in pursuit of its long-term objective.

Risk/Reward Profile

The Portfolio Manager aims to contain the risk of monetary loss to a level that is below the risk of loss experienced by global equity funds but higher than that experienced by government bond funds and cash deposits over the long term. Investors should be aware that this expected reduction in risk of loss comes at the expense of long-term expected return.

- Investments in the Fund may suffer capital loss.
- Investors should understand that the Portfolio Manager generally assesses an investment's attractiveness over a three-to-five year time horizon.

Management Fee

As is described in more detail in the Fund's Prospectus, the Fund's various share classes bear different management fees. The fees are designed to align the Manager's and Portfolio Manager's interests with those of investors in the Fund. With respect to the Fund's Investor Share Class, the fee is structured as follows: a fee is charged based on the net asset value of the class. The fee rate is calculated weekly by comparing the class' performance over three years against the 60/40 Index. For each percentage point of three year performance above or below that benchmark's performance, 0.04 percentage points are added to or subtracted from 1.5%, subject to the following limits:

- Maximum fee: 2.5% per annum
- Minimum fee: 0.5% per annum

For a description of the management fee borne by the Fund's other share classes, please refer to the Fund's Prospectus.

Fees, Expenses and Total Expense Ratio (TER)

The relevant class within the Fund bears all expenses payable by such class, which shall include but not be limited to fees payable to its Manager, Portfolio Manager and additional services providers, fees and expenses involved in registering and maintaining governmental registrations, taxes, duties and all other operating expenses, including the cost of buying and selling assets. However, the Manager and the Portfolio Manager have agreed that in the current calendar year, except for specified exclusions, operating expenses attributable to the Fund's Investor Share Class will be capped at 0.20%. Please refer to the Fund's Prospectus for a description of the fee cap applicable to its other share classes. Each cap will be automatically extended for further successive one year periods unless terminated by the Manager or the Portfolio Manager at least three months prior to the end of the then current term. The operating expenses that are capped are all expenses, excluding the Manager's and Portfolio Managers' fees described above under "Management Fee," the cost of buying and selling assets, interest and brokerage charges.

Where an investor subscribes or redeems an amount representing 5% or more of the net asset value of the Fund, the Manager may cause the Fund to levy a fee of 0.40% of the net asset value of the Fund's shares being acquired or redeemed.

The annual management fees charged are included in the TER. The TER is a measure of the actual expenses incurred by the class over a 12 month period, excluding trading costs. Since Fund returns are quoted after deduction of these expenses, the TER should not be deducted from the published returns. Expenses may vary, so the current TER is not a reliable indicator of future TERs.

Changes in the Fund's Top 10 Holdings (%)

31 July 2016	%	31 October 2016	%
QUALCOMM	3.5	QUALCOMM	3.2
NetEase	2.9	NetEase	2.8
Royal Dutch Shell	2.9	Royal Dutch Shell	2.8
Samsung Electronics	2.2	AbbVie	2.7
Carnival plc	2.1	SPDR Gold Trust	2.4
AbbVie	2.0	Samsung Electronics	2.1
BP	2.0	Carnival plc	2.0
Alcoa 5.95% 1 Feb 2037	2.0	BP	2.0
Motorola Solutions	1.9	Apache	1.8
Merck	1.8	Motorola Solutions	1.8
Total	23.3	Total	23.6

Past performance is not a reliable indicator of future results. Orbis Fund share prices fluctuate and are not guaranteed. Returns may decrease or increase as a result of currency fluctuations. When making an investment in the Funds, an investor's capital is at risk.

Orbis Investment Management Limited (licensed to conduct investment business by the Bermuda Monetary Authority)

www.orbis.com



Orbis SICAV Global Balanced Fund

Additional Information

South African residents should contact Allan Gray Unit Trust Management (RF) Proprietary Limited at 0860 000 654 (toll free from within South Africa) or offshore_direct@allangray.co.za to receive, free of charge, additional information about a proposed investment (including prospectus, application forms, annual reports and a schedule of fees, charges and maximum commissions). The Portfolio Manager can be contacted at +1 441 296 3000 or clientservice@orbis.com. The Fund's Custodian is Citibank International Limited, Luxembourg Branch, 31 Z.A. Bourmicht, L-8070 Bertrange, Luxembourg. All information provided herein is subject to the more detailed information provided in the Fund's Prospectus.

Share Price and Transaction Cut Off Times

Share prices are calculated on a net asset value basis by share class, normally as of 5:30 pm (Bermuda time) (i) in the case of the Investor Share Class and Institutional Investor Share Class, each Thursday (or, if a Thursday is not a business day), the preceding business day), (ii) in the case of the Refundable Reserve Fee Share Classes, the first Thursday of each calendar month and any other Thursday on which an investor transacts in such class (or, if a Thursday is not a business day, the preceding business day), (iii) on the last calendar day of each month (or, if that is not a weekday, the preceding weekday) and/or (iv) such other days in addition thereto or substitution therefor as determined by the Manager.

Subscriptions are only valid if made on the basis of the Fund's current Prospectus. To be processed on a given dealing day: subscription requests into an Orbis Fund that is not an Orbis SICAV Fund must be submitted by 5:00 pm on that dealing day; subscription requests into an Orbis Fund that is an Orbis SICAV Fund must be submitted by 12 noon; requests to switch from an Orbis Fund that is not an Orbis SICAV Fund to a different Orbis Fund that is also not an Orbis SICAV Fund must be submitted by 12 noon; requests to switch from an Orbis SICAV Fund into a different Orbis Fund that is not an Orbis SICAV Fund must be submitted by 5:00 pm; requests to switch from an Orbis Fund that is not an Orbis SICAV Fund to a different Orbis Fund that is an Orbis SICAV Fund must be submitted by 12 noon; and requests to switch from an Orbis Fund that is an Orbis SICAV Fund to a different Orbis Fund that is also an Orbis SICAV Fund must be submitted by 5:30 pm. All times given are Bermuda time, and all requests must be properly completed and accompanied by any required funds and/or information.

Share prices, updated weekly, are available

- · from the Allan Gray Unit Trust Management (RF) Proprietary Limited's website at www.allangray.co.za,
- · from the Orbis website at www.orbis.com,
- · by e-mail, by registering with Orbis for this service at the Orbis website at www.orbis.com, and
- · from Bloomberg.

Legal Notices

Returns are net of Investor Share Class fees, include income and assume reinvestment of dividends. Figures quoted are for the periods indicated for a \$10,000 investment (lump sum, for illustrative purposes only). Annualised returns show the average amount earned on an investment in the Fund/share class each year over the given time period. This Report does not constitute advice nor a recommendation to buy, sell or hold, nor an offer to sell or a solicitation to buy interests or shares in the Orbis Funds or other securities in the companies mentioned in it.

Collective Investment Schemes (CIS) are generally medium to long-term investments. The value of an investment in the Fund may go down as well as up, and past performance is not a reliable indicator of future results. Neither the Manager nor the Portfolio Manager provides any guarantee with respect to capital or the Fund's returns. CIS are traded at ruling prices and can engage in borrowing and scrip lending. Commission and incentives may be paid by investors to third parties and, if so, would be included in the overall costs. Individual investors' performance may differ as a result of investment date, reinvestment date and dividend withholding tax, as well as a levy that may apply in the case of transactions representing more than 5% of the Fund's net asset value. The Fund may be closed to new investments at any time in order to be managed in accordance with its mandate. The Fund invests in foreign securities. Depending on their markets, trading in those securities may carry risks relating to, among others, macroeconomic and political circumstances, constraints on liquidity or the repatriation of funds, foreign exchange rate fluctuations, taxation and trade settlement.

The discussion topics for the commentaries were selected, and the commentaries were finalised and approved, by Orbis Investment Management Limited, the Fund's Manager. Information in this Report is based on sources believed to be accurate and reliable and provided "as is" and in good faith. The Orbis Group does not make any representation or warranty as to accuracy, reliability, timeliness or completeness of the information in this Report. The Orbis Group disclaims all liability (whether arising in contract, tort, negligence or otherwise) for any error, omission, loss or damage (whether direct, indirect, consequential or otherwise) in connection with the information in this Report.

Orbis Investment Management Limited, the Fund's Manager, is licensed to conduct investment business by the Bermuda Monetary Authority.

Fund Information

The benchmark is a composite index consisting of the MSCI World Index with net dividends reinvested (60%) and the JP Morgan Global Government Bond Index (40%).

Net Equity is Gross Equity minus stockmarket hedging. Fixed Income refers to fixed income instruments issued by corporate bodies, governments and other entities, such as bonds, money market instruments and cash and cash equivalents. Fixed Income regional allocation is based on the currency denomination of the instrument.

The country and currency classification for equity securities follows that of third party benchmark providers for comparability purposes. Based on a number of factors including the location of the underlying business, Orbis may consider a security's classification to be different and manage the Fund's exposures accordingly.

Fund Minimum

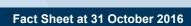
Minimum investment amounts in the Fund are specified in the Fund's Prospectus, provided that a new investor in the Orbis Funds must open an investment account with Orbis, which may be subject to minimum investment restrictions, country restrictions and/or other terms and conditions. For more information on opening an Orbis investment account, please visit www.orbis.com.

Clients investing via Allan Gray, which includes the Allan Gray Investment Platform, an Allan Gray investment pool or otherwise through Allan Gray Nominees, remain subject to the investment minimums specified by the applicable terms and conditions.

Sources

MSCI World Index data source is MSCI Inc. "MSCI" is a trademark of MSCI Inc. and is used by Orbis Investment Management Limited under license. The JP Morgan Global Government Bond Index data source is J.P. Morgan Securities LLC. "JP Morgan" is a trademark of JPMorgan Chase & Co. and is used by Orbis Investment Management Limited with permission. The composite index (1) may not be redistributed or used as a component of a financial product or index; (2) does not constitute investment advice; and (3) is provided on an "as is" basis with each of its users assuming the risk of his/her use. MSCI, JP Morgan and their related parties expressly disclaim all warranties (including, without limitation, any warranties of originality, accuracy, completeness, timeliness, non-infringement, merchantability and fitness for a particular purpose) with respect to this information. None of those parties shall have any liability for any damages (whether direct or otherwise).

Orbis Investment Management Limited (licensed to conduct investment business by the Bermuda Monetary Authority)





Average Fund data source: © 2016 Morningstar, Inc. All rights Reserved. Such information (1) is proprietary to Morningstar and/or its content providers; (2) may not be copied or distributed; and (3) is not warranted to be accurate, complete or timely. Neither Morningstar nor its content providers are responsible for any damages or losses arising from any use of this information. The latest average fund indices provided by Morningstar are for 20 October 2016. To allow comparison of returns to a common date we have extended the average equity and multi-asset class fund indices to reflect the subsequent movement of the applicable benchmark indices. Average fund returns are not shown for periods of a month or less as high price volatility and late fund reporting regularly cause them to be significantly restated by Morningstar.